



Ludger Document # LC-EC50-24-Guide-v1.0

Ludger Ltd

Culham Science Centre Oxford OX14 3EB United Kingdom

Tel: +44 1865 408 554 Fax: +44 870 163 4620 Email: info@ludger.com www.ludger.com



Contents

| | Page | |
|--------------------------|--|--|
| Contents | | |
| Specificat | ions for LudgerClean™ EC50 Cartridges3 | |
| Additiona | Reagents and Equipment Required4 | |
| Introducti | on5 | |
| Outline of | LudgerClean™ EC50 Clean-up Protocol5 | |
| Time Line | for Clean-up6 | |
| Instructions for Use | | |
| Preparati | on of Cartridges7 | |
| 1 | Wash the cartridge7 | |
| 2 | Prime the cartridge | |
| Applicatio | n of Sample and Removal of Contaminants8 | |
| 3 | Prepare the glycan sample | |
| 4 | Apply the glycan sample9 | |
| 5 | Wash off non-glycan contaminants9 | |
| Elution of | Glycans10 | |
| 6 | Elute the glycans10 | |
| 7 | Dry the eluted glycans (optional)10 | |
| 8 | Analyse the glycans | |
| Warrantie | s and Liabilities11 | |
| Document Revision Number | | |
| SAFETY | DATA SHEET Version: 1.0 | |

Specifications for LudgerClean[™] EC50 Cartridges



- Application For purification of glycans from a variety of complex mixtures (including removal of salts and detergents).
- **Description** The cartridges contain a unique non-porous Electronic Interaction (EI) matrix. This acts like a super-hydrophobic resin that binds even very hydrophilic glycans. Most salts and detergents either simply pass through the cartridges or bind very lightly and can be washed off before the glycans are eluted.
- **Binding Capacity** Each LudgerClean[™] EC50 cartridge can typically bind up to 50 µg of O- or N-linked glycans.

Number of Samples LudgerClean[™] EC50 cartridges are designed for single use only.

Suitable Samples A wide range of glycans can be purified. These include N-linked and O-linked type oligosaccharides, tri-saccharides and larger structures.
The cartridges are not suitable either for monosaccharides or disaccharides which are generally bound too weakly for efficient purification or for large linear poly-sialylated glycans which can be bound very tightly to the resin.
Glycan samples must be applied to the cartridges in solutions that are substantially aqueous.

Structural Integrity No detectable (< 2 mole per cent) loss of sialic acid, fucose, sulfate, or phosphate.

Binding efficiency > 95 % for most glycans





Binding Selectivity Essentially stoichiometric binding and elution for most complex glycan mixtures.

- **Storage:** Store at room temperature in the dark. Protect from sources of heat, light, and moisture. The cartridges are stable for at least two years as supplied.
- **Shipping:** The product can be shipped at ambient temperature.
- Handling: Ensure that any glass, plastic ware or solvents used are free of glycosidases and environmental carbohydrates. Use powder-free gloves for all sample handling procedures and avoid contamination with environmental carbohydrate.
- Safety:Please read the Safety Data Sheet (SDS) for all chemicals used.All processes involving hazardous reagents should be performed using appropriatepersonal safety protection eyeglasses, chemically resistant gloves (e.g. nitrile), etc. -and where appropriate in a laboratory fume cupboard

For research use only. Not for human or drug use

Additional Reagents and Equipment Required

- Pure water (HPLC grade)
- Methanol
- 1M sodium hydroxide (aq)
- 30% acetic acid (aq)
- Acetonitrile (HPLC grade)
- Trifluoroacetic acid (Analar grade)
- Wash A: 5 % (v/v) acetonitrile (aq) plus 0.1% trifluoroacetic acid
- Wash B: 50 % (v/v) acetonitrile (aq) plus 0.1% trifluoroacetic acid
- Pipettes
- 0.5 µm or 0.2 µm microcentrifuge filters
- Microcentrifuge



Introduction

LudgerClean[™] EC50 cartridges have been designed for purification of glycans from non-carbohydrate material including salts, proteins, and detergents. Applications include clean-up of glycans following hydrazinolysis, enzyme treatment (including endoglycosidase and exoglycosidase digests) and before and after fluorescent labelling.

Outline of LudgerClean[™] EC50 Clean-up Protocol

1 Wash the cartridge

The LudgerClean[™] EC50 cartridge is washed with successive washes of methanol, 1 M sodium hydroxide, water, 30% acetic acid, then water.

2 Prime the cartridge

The active surface of the resin in the cartridge is primed by washing with acidic aqueous solutions of acetonitrile.

3 Prepare the glycan sample

Dilute out any organic solvents and filter if required to remove viscous or particulate material from the sample.

4 Apply the glycan sample

The aqueous solution of glycan sample is applied to the cartridge.

5 Wash off the non-glycan contaminants

Non-glycan contaminants such as salts and detergents are washed out using dilute acidic aqueous acetonitrile.

6 Elute the glycans

Bound glycans are washed off the cartridge using a higher concentration of acidic aqueous acetonitrile.

7 Dry the eluted glycans (optional)

The eluted glycan solution can now be concentrated if required.

8 Analyse the glycans

The glycans are now ready for analysis.



Time Line for Clean-up

The LudgerClean[™] EC50 glycan clean-up procedure typically takes around 105 minutes:

| Procedure | Time | Elapsed Time (minutes) |
|----------------------------------|--------|------------------------|
| Filter samples | 20 min | 20 |
| Wash and prime cartridges | 45 min | 65 |
| Apply sample | 10 min | 75 |
| Wash off non-glycan contaminants | 15 min | 90 |
| Elute glycans | 15 min | 105 |

Instructions for Use

Preparation of Cartridges

1 Wash the cartridge



Prepare each LudgerClean™ EC50 cartridge by washing with the following:

| Reagent | Volume (ml) |
|---------------------|-------------|
| methanol | 0.5 |
| 1M sodium hydroxide | 0.5 |
| water | 1 |
| 30% acetic acid | 1 |
| water | 1 |

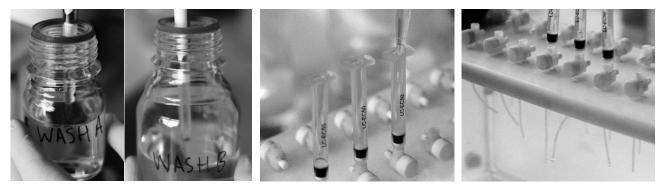
This removes any impurities that may have bound to the resin matrix during storage.

If the flow is restricted, e.g. by an air gap, then apply a slight pressure to the top of the cartridge (e.g. using a clean, gloved thumb) in order to resume normal flow.

N.B. Do not force liquid through the resin bed either by applying excessive pressure or by using a vacuum as these can cause blockage of the porous frits or leakage of resin through the bottom frit.



2 Prime the cartridge



Prime each cartridge with the following:

| Reagent | Volume (ml) |
|---------|-------------|
| Wash B | 0.5 |
| Wash A | 1 |

This prepares the surface of the resin for binding of the glycans.

Application of Sample and Removal of Contaminants

3 Prepare the glycan sample



The sample to be cleaned must be in either an aqueous buffer or one containing only a low percentage of organic solvent. If the sample contains organic solvent then dilute with water until the organic solvent content is less than 5 % by volume.

Some types of sample may contain particulate or viscous material that can block the flow through the EC50 cartridges. These include some glycoproteins subjected to glycan release by endoglycosidase treatment. Monoclonal antibodies treated with PNGase F are particularly prone to formation of viscous material. In such cases, to minimize blockage of the EC50 clean-up cartridges:

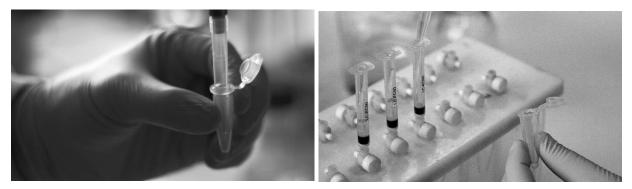
- a. Dilute each sample with 500 μ l water.
- b. Mix thoroughly by vortexing.



- c. Spin in a micro-centrifuge (typical conditions are centrifugation at 10,000 rpm for 15 minutes).
- d. Carefully pipette out the supernatant and apply to the prepared EC50 cartridge (see step 4).

We recommend that centrifugation is performed using 1.5 ml or 2 ml polypropylene microcentrifuge tubes.

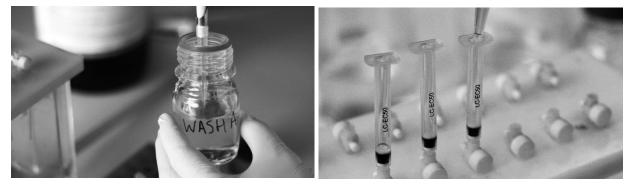
4 Apply the glycan sample



Apply the sample to the cartridge.

Glycans should bind to the matrix while salts and non-hydrophobic non-glycan contaminants pass through.

5 Wash off non-glycan contaminants



Wash the cartridge with the following:

| Reagent | Volume (ml) |
|---------|-------------|
| water | 0.7 |
| Wash A | 0.7 |

This removes residual salts and non-hydrophobic non-glycan material from the column. Discard these washes into a suitable waste container.

Elution of Glycans

6 Elute the glycans



Place the cartridge over a collection vessel and recover the glycans by eluting with 4 x 0.2 ml of Wash B allowing each aliquot to drain before the next is applied.

Glycans should be eluted while hydrophobic material such as certain peptides, proteins, and detergents remain bound to the solid phase matrix.

7 Dry the eluted glycans (optional)

If appropriate, evaporate the glycan containing fraction to dryness, then redissolve in a desired volume of water or solvent for further analysis.

8 Analyse the glycans

The glycans are now ready for analysis. Typical methods include 2AB or procainamide labelling.





Warranties and Liabilities

Ludger warrants that the above product conforms to the attached analytical documents. Should the product fail for reasons other than through misuse Ludger will, at its option, replace free of charge or refund the purchase price. This warranty is exclusive and Ludger makes no other warrants, expressed or implied, including any implied conditions or warranties of merchantability or fitness for any particular purpose. Ludger shall not be liable for any incidental, consequential or contingent damages.

This product is intended for *in vitro* research only.

Document Revision Number

Document # LC-EC50-A24-Guide-v1.0



SAFETY DATA SHEET

Version: 1.0 Date written: 16th April 2019

SECTION 1. IDENTIFICATION OF THE SUBSTANCE/PREPARATION AND OF THE COMPANY / UNDERTAKING

| Product Name | LudgerClean EC50 cartridges |
|--|--|
| Product Catalogue Name | LC-EC50-24 |
| CAS-No. | 7440-44-0 |
| Company: | Ludger Ltd Culham Science Centre Abingdon Oxfordshire OX14 3EB |
| Telephone: Emergency Telephone: Email: | 01865 408554 01865 408554 info@ludger.com |

SECTION 2. HAZARDS IDENTIFICATION

2.1 Classification of the substance or mixture

Classification according to Regulation (EU) No. 1272/2008 [EU-GHS/CLP]

This product has been classed as a non-hazardous substance or mixture according to Regulation (EC) No. 1272/2008.

2.2 Label elements

The product does not require any labelling in accordance with EC directives or respective national laws.

Signal Word: None.

Hazard Statement(s)

None.

Precautionary Statement(s) None.

2.3 Other hazard information: None.

SECTION 3. COMPOSITION/INFORMATION ON INGREDIENTS

3.1 Substances

| Synonyms: | Carbon, Charcoal activated |
|-------------------|----------------------------|
| Formula: | С |
| Molecular weight: | 12.01 g/mol |

| Component | | Concentration |
|-----------|-----------|---------------|
| Name | Carbon | - |
| CAS-No. | 7440-44-0 | |
| EC-No. | None. | |



SECTION 4. FIRST AID MEASURES

4.1 Description of first aid measures

General Advice

Consult a physician if exposure causes ill effects and if in any doubt. Show this safety data sheet to the physician/ first responder in attendance.

If Ingested

Rinse mouth well with water, if person is conscious. Do not give anything by mouth if unconscious.

If skin is exposed

Wash the affected area well with soap and water.

If eyes are exposed

Rinse eyes with water/ eye wash solution for at least 5 minutes as a precaution. If safe and easy to do so remove contact lenses and continue rinsing.

If inhaled

Move affected person to a source of ventilation/ fresh air. If not breathing give artificial respiration.

4.2 Most important symptoms and effects, both acute and delayed

To the best of our knowledge, the chemical, physical and toxicological properties have not been fully investigated.

4.3 Indication of immediate medical attention and special treatment needed

No data available.

SECTION 5. FIRE-FIGHTING MEASURES

5.1 Extinguishing media

Select extinguishing media appropriate to surrounding area, compatible media's are water spray, alcohol-resistant foam, dry chemical or carbon dioxide.

5.2 Special hazards arising from the substance or mixture

No data available.

5.3 Advice for firefighters

Wear self-contained breathing equipment, if necessary.

SECTION 6. ACCIDENTAL RELEASE MEASURES

6.1 Personal precautions, protective equipment and emergency procedures

Avoid formation of dust and breathing it in. Wear PPE.

6.2 Environmental Precautions

None required.

6.3 Methods and material for containment and cleaning up

Use a damp cloth to sweep up the spilled product. Put the contaminated material and waste product into a suitable container with a lid and arrange disposal.

6.4 Reference to other sections

See Section 13 for more information on disposal.

SECTION 7. HANDLING AND STORAGE

7.1 Precautions for safe handling

Handle the product wearing PPE, when used as part of clean up use under extraction, due to the nature of the chemicals used in the process, not the product itself.



7.2 Conditions for safe storage, including any incompatibilities

Store in a dry, well-ventilated area. Keep sealed in container until required preventing contamination.

7.3 Specific end uses

No data available.

SECTION 8. EXPOSURE CONTROLS/PERSONAL PROTECTION

8.1 Control parameters

Components with workplace control parameters

This product contains no substances with occupational exposure limit values.

8.2 Exposure controls

Appropriate engineering controls

Handle the product wearing Personal protective equipment, wash and dry hands before and after handling the product. General good laboratory and safety practice.

Personal Protective Equipment

Eye / face protection

Wear eye protective equipment tested and approved under appropriate government standards such as NIOSH (US) or EN 166 (EU).

Skin protection

Handle the product wearing gloves. Gloves are to satisfy the specifications of EU Directive 89/686/EEC and the standard EN 374 derived from it. Gloves to be checked for tares/holes before use and to be removed using the proper glove removal technique, so that the outer side of the gloves do not touch any skin. Gloves are to be disposed of as contaminated solid waste. See Section 13 for information on waste disposal.

Body Protection

Wear a laboratory coat or similar covering over the operators outside clothing.

Respiratory protection

Respiratory protection is not required with this product (on its own), when used for clean up the chemicals used require that the product is handled under extraction.

Thermal hazards

None.

SECTION 9. PHYSICAL AND CHEMICAL PROPERTIES

9.1 Information on basic physical and chemical properties

| Form: fine powder |
|-------------------------------------|
| Colour: black |
| Odourless |
| None |
| 6.0 – 9 at 40g/l at 25°C |
| Melting point/range: 3,550°C – lit. |
| No data available |
| <0.01 hPa at 20°C |
| No data available |
| |



Relative Density Solubility in water Partition coefficient Autoignition temperature Decomposition temperature Viscosity Explosive properties Oxidising properties 0.250 – 0.600 g/cm3 Insoluble No data available No data available

9.2 Other information Bulk Density

250 – 550 kg/m3 at 20°C

SECTION 10. STABILITY AND REACTIVITY

10.1 Reactivity

No data available.

10.2 Chemical stability

The product is stable at the correct storage conditions.

10.3 Possibility of hazardous reactions

No data available.

10.4 Conditions to Avoid

High moisture and extreme temperatures.

10.5 Incompatible materials

Strong oxidizing agents.

10.6 Hazardous decomposition products

Other decomposition products.

SECTION 11. TOXICOLOGICAL INFORMATION

11.1 Information on toxicological effects

Acute toxicity LD50 Intravenous – Mouse – 440 mg/kg

Skin corrosion/irritation No data available.

Serious eye damage/irritation No data available.

Respiratory or skin sensitisation No data available.

Germ cell mutagenicity No data available.

Carcinogenicity

IARC: No component of this product presents at levels greater than or equal to 0.1% is identified as probable, possible or confirmed human carcinogen by IARC.

Reproductive toxicity

No data available.

STOT-single exposure No data available.



STOT-repeated exposure

No data available.

Aspiration hazard.

No data available.

| Potential Health Hazards | |
|--------------------------|--|
| Inhalation | May be harmful if inhaled. May cause irritation to the respiratory |
| tract. | |
| Ingestion | May be harmful if swallowed. |
| Skin | May be harmful if absorbed through skin. May cause irritation to the |
| skin. | |
| Eyes | May causes eye irritation. |
| - | |

Signs and symptoms of exposure

To the best of our knowledge the chemical, physical and toxicological properties have not been thoroughly investigated.

Additional Information

RTECS: FF5250100

SECTION 12. ECOLOGICAL INFORMATION

12.1 Toxicity

No data available.

12.2 Persistence and degradability

No data available.

12.3 Bioaccumulative potential

No data available.

12.4. Mobility in soil

No data available.

12.5. Results of PBT and vPvB assessment

No data available.

12.6. Other adverse effects

No data available.

SECTION 13. DISPOSAL CONSIDERATIONS

13.1 Waste treatment methods

Dispose of by using a licensed professional chemical liquid and solid waste disposal company. To be incinerated.

Contaminated packaging

Dispose of packaging as solid contaminated waste.

SECTION 14. TRANSPORT INFORMATION

14.1 UN Number

ADR/RID: -

IMDG: -

IATA: -

14.2 UN Proper Shipping Name

ADR/RID: Not dangerous goods IMDG: Not dangerous goods



IATA: Not dangerous goods 14.3 Transport hazard class(es) ADR/RID: -IMDG: -IATA: -14.4 Packing group ADR/RID: -IMDG: -IATA: -14.5 Environmental hazards ADR/RID: -IMDG: -IATA: -14.6 Special precautions for user No data available

SECTION 15. REGULATORY INFORMATION

This safety data sheet complies with the requirements of Regulation (EC) No. 1907/2006.

15.1. Safety, health and environmental regulations/legislation specific for the substance or mixture

No data available

15.2 Chemical Safety Assessment

No data available

Please note that the label elements that used to go in Section 15 are now in Section 2.

SECTION 16. OTHER INFORMATION

The advice offered is derived from the current available information on the hazardous materials in this product and it component(s). Consideration has been made regarding the quantities offered in the pre-dispensed container. The advice offered is, therefore not all inclusive nor should it be taken as the descriptive of the compound generally.